BAR CHARTS

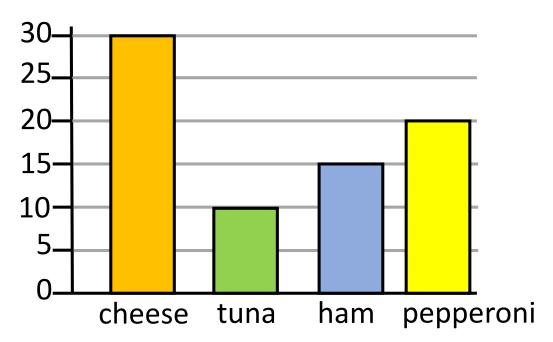


GET READY



Favourite pizza topping

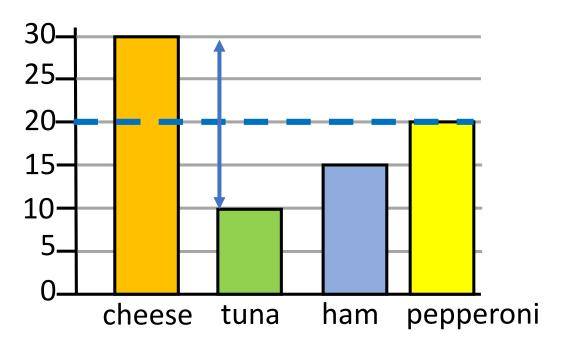




- 1) How many people prefer pepperoni pizza? _____
- 2) How many more people chose cheese than tuna? ____
- 3) How many people took part in the survey? _____

Favourite pizza topping





- 1) How many people prefer pepperoni pizza? 20
- 2) How many more people chose cheese than tuna? 20 30 + 10 + 15 + 20
- 3) How many people took part in the survey? 75

LET'S LEARN

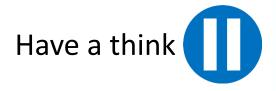




Here is a pictogram to show the number of people visiting an art gallery.

Day	Number of visitors
Thursday	
Friday	
Saturday	
Sunday	
Key = 10 visitors	

What can you find out?






Day	Number of visitors	
Thursday		
Friday		
Saturday		
Sunday		

= 10 visitors

30 people visited on Friday.





Saturday was the busiest day.



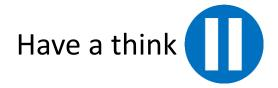
Key

There were 85 visitors at the weekend.

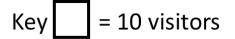
There were 140 visitors in total.



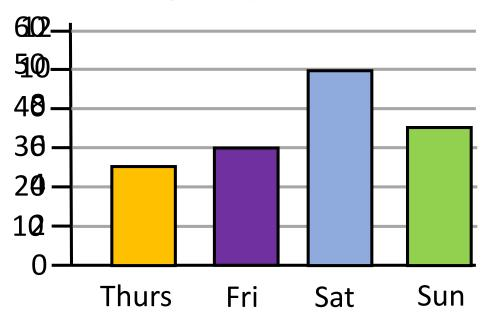
Day	Number of visitors
Thursday	
Friday	
Saturday	
Sunday	



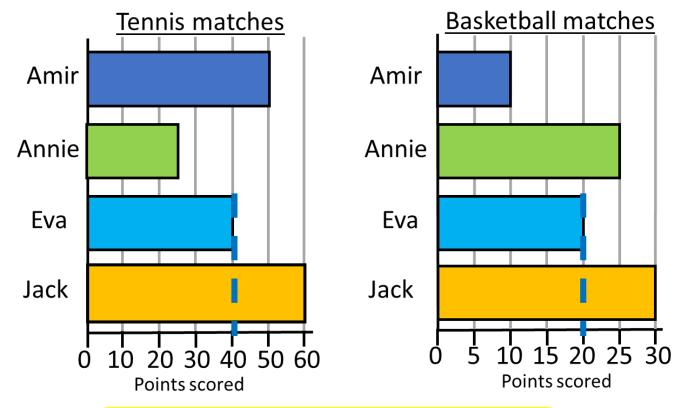




Art gallery visitors







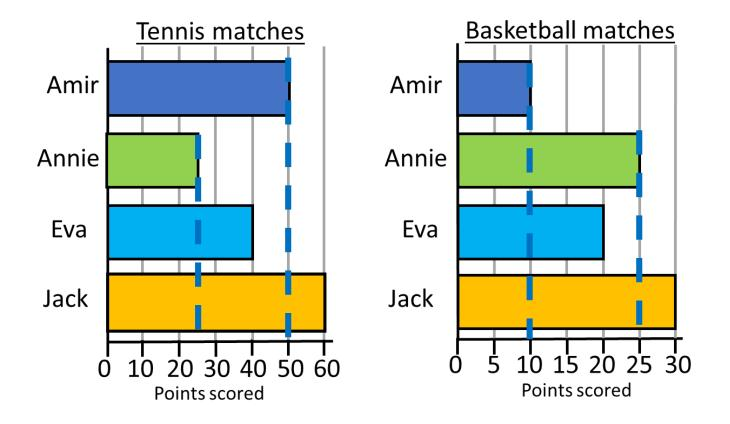


I scored the same number of points in tennis and basketball because my bars are the same size.



No Eva scored 40 points in tennis and 20 in basketball.





- 1. Who scored the same number of points in both games?

 Annie scored 25 points in both games.
- How many more points did Amir score in tennis than basketball?
 40 more points

YOUR TURN

Have a go at all of the questions on the worksheet



